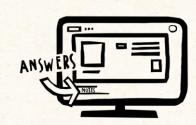
#### **\*\***

# **HOW TO USE - NOTES FOR TEACHERS**

These resources from Historic Royal Palaces are multi-purpose. They are ready for you to tweak and use in your lessons.



For the best experience, download and open the file in the PowerPoint desktop app.



Answers are found under the slide. Click on the notes symbol at the bottom of the screen.



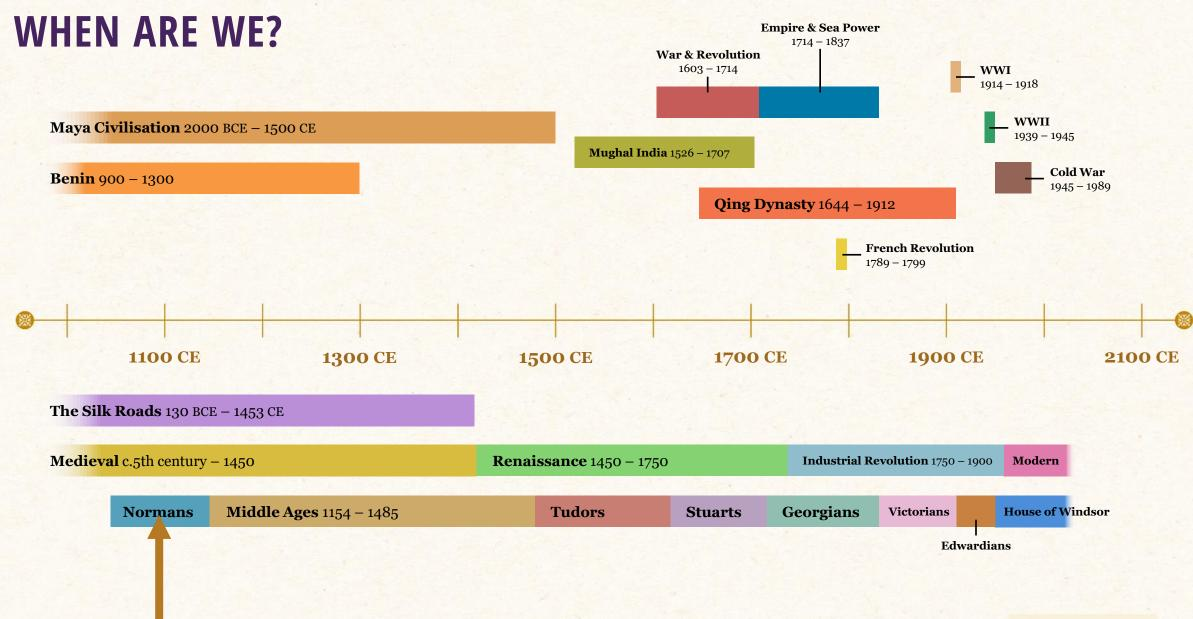
Delete text and images to make your own worksheets.

#### **Disclaimer and Use Terms**

We are the owner or the licensee of all intellectual property rights in these resources which are protected by copyright laws and treaties around the world. All such rights are reserved. These resources, and the content included within them, may be used by you for educational purposes only. This means that you may download the resources and use or share them solely in educational environments (including for home school lessons) or as part of homework. You may not share the resources other than for the above purposes and you must not use the resources, or any part of them, for any commercial purpose.

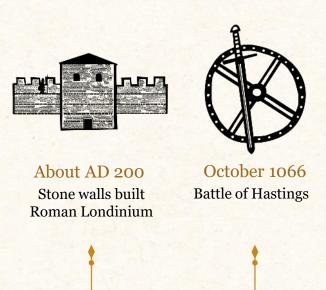










## NORMAN TOWER OF LONDON TIMELINE




c.1070s White Tower building begins





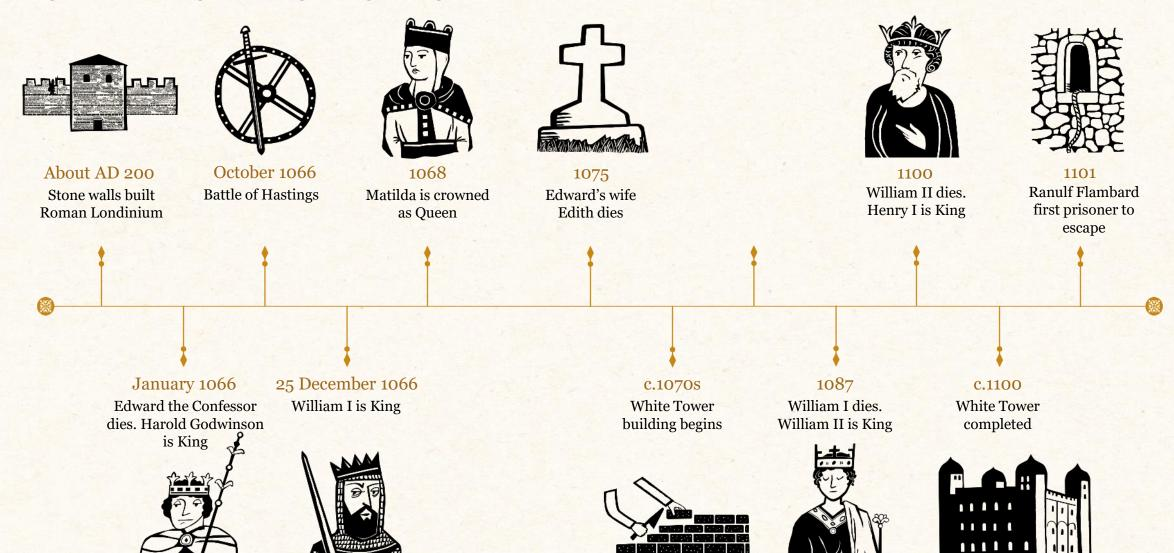
1101 Ranulf Flambard first prisoner to escape





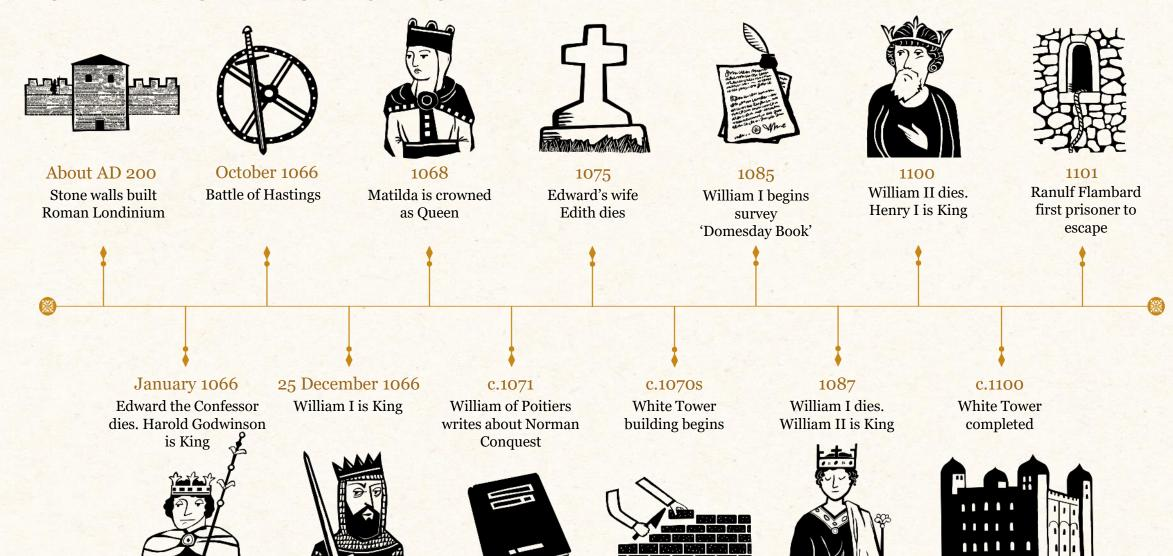


### NORMAN TOWER OF LONDON TIMELINE





#### NORMAN TOWER OF LONDON TIMELINE





# **CLASSROOM TASKS**



- **Q1** Who was the first prisoner to escape from the Tower?
- **Q2** When was William I crowned King?
- Q3 Roughly how many years after the Battle of Hastings did William I start his survey (recording the property and land in his kingdom)?
- **Q4** Roughly how long did it take to build the White Tower?

