
HOW TO USE - NOTES FOR TEACHERS

These resources from Historic Royal Palaces are multi-purpose. They are ready for you to tweak and use in your lessons.



For the best experience, download and open the file in the PowerPoint desktop app.



Answers are found under the slide. Click on the notes symbol at the bottom of the screen.



Delete text and images to make your own worksheets.

Disclaimer and Use Terms

We are the owner or the licensee of all intellectual property rights in these resources which are protected by copyright laws and treaties around the world. All such rights are reserved. These resources, and the content included within them, may be used by you for educational purposes only. This means that you may download the resources and use or share them solely in educational environments (including for home school lessons) or as part of homework. You may not share the resources other than for the above purposes and you must not use the resources, or any part of them, for any commercial purpose.



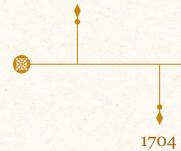


KENSINGTON PALACE TIMELINE



168

William III and Mary II transform Nottingham House into Kensington Palace



Queen Anne starts to improve gardens and builds Orangery





1819

Queen Victoria born in palace



Today

Royal Family members still live in private apartments

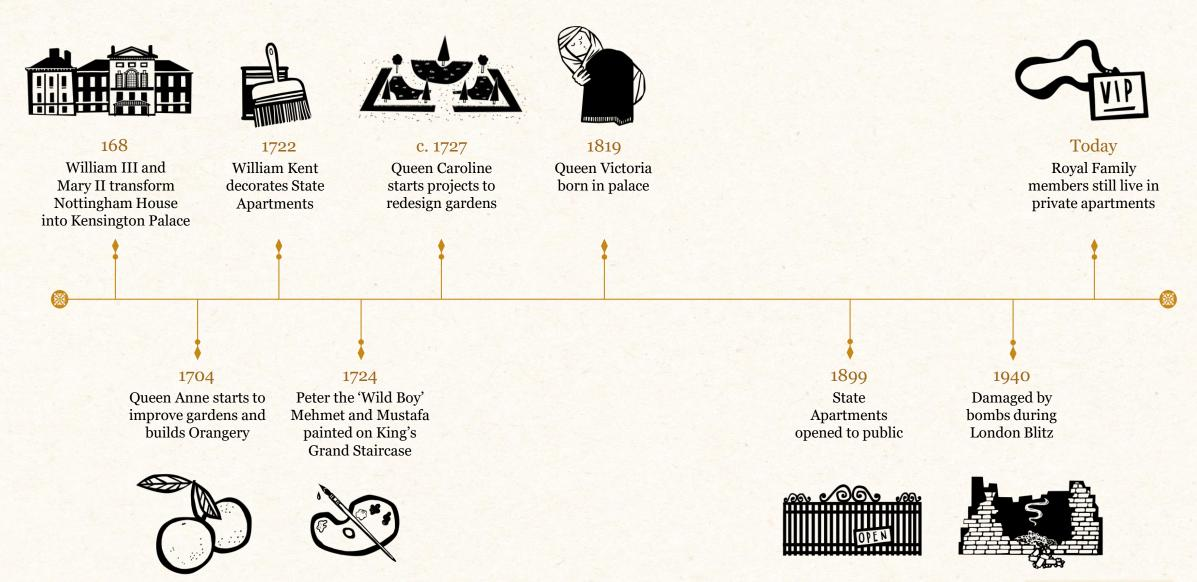


State Apartments opened to public



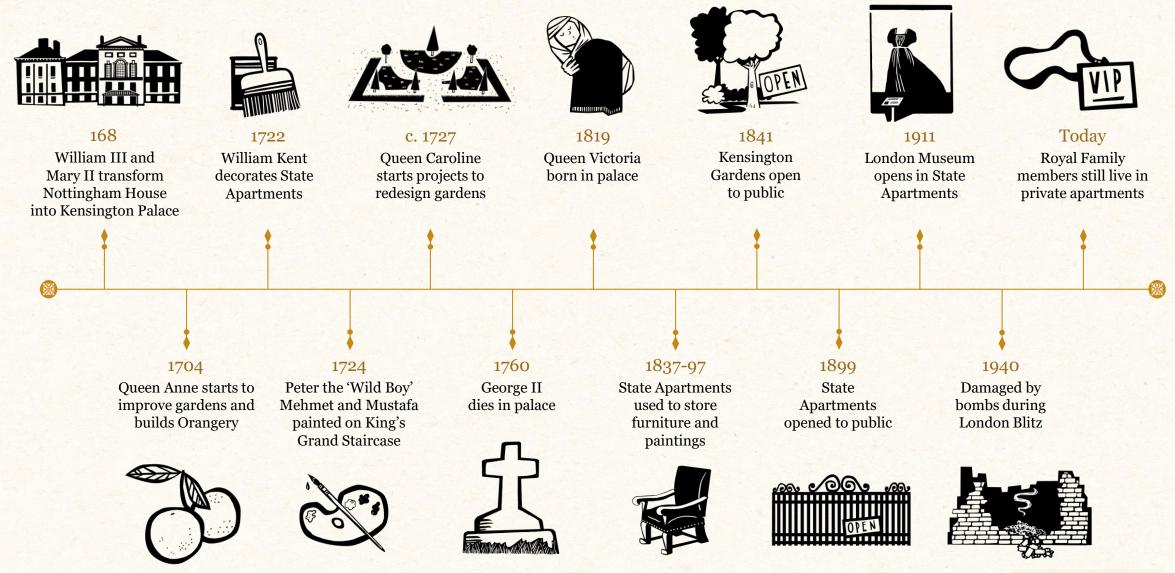


KENSINGTON PALACE TIMELINE





KENSINGTON PALACE TIMELINE





CLASSROOM TASKS



- **Q1** What was the name of the mansion that William and Mary transformed into Kensington Palace?
- **Q2** Which two Queens are responsible for developing the gardens?
- **Q3** For how many years have Kensington Gardens been open to the public?
- Q4 In what year did the London Museum open in the State Apartments?



VOCABULARY LIST

Blitz | bombs that fell on Britain in WWII

Orangery | brick building with large windows used for growing exotic fruits and plants

State Apartments | grand public rooms where official visitors are hosted



